Hazardous and Special Products: Hauler Performance Reporting Guide

Mercury-containing devices (barometers, thermometers and thermostats)

RPRA Resource Productivity & Recovery Authority

8

35 36 37 38 39 40

6 8 100 2 4

35 36 37 38 39 40

6 8 100 2 4

39

Table of Contents

Introduction

- What is HSP performance reporting?
- What data needs to be reported?
- How to log into the Registry
- How to manage contacts on your Registry account

How to submit your hauler performance report

• Step-by step instructions on how to complete the report

Additional resources

• More resources to help further answer your questions

Introduction

35 36 37 38 39 40 94 6 8 100 2 4

35 6 37 8 9 40 -

35, **3**6, **3**7, **3**8, **3**9, 40 **9**4 6 8 100 2 4

35,36,37,38,39,40

38.39.40

12

4 6 8 100 2 4

What is Hazardous and Special Products performance reporting?

HSP performance is an annual report that haulers with obligations under the <u>Hazardous and Special</u> <u>Products (HSP) Regulation</u> complete to report on their transportation activities from the previous calendar year. **The deadline to submit performance reports is July 31.**

This guide will assist haulers with understanding what data they need to report and provide step-bystep instructions on how to complete the report in RPRA's Registry.

Further information about the HSP Regulation can be found on RPRA's website.

If you have further questions that are not answered in this guide, contact the Compliance Team at <u>registry@rpra.ca</u> or call 1-833-600-0530.

What data needs to be reported?

Haulers of **barometers, thermometers and thermostats** are required to report the following information from the previous calendar year:

- The total weight and type of material picked up from both inside and outside Ontario
- The total weight and type of material picked up from outside Ontario
- The total weight and type of material picked up and dropped off to a processor

How to log into the Registry as an account admin

The report is completed online through RPRA's Registry.

You can access your Registry account here: registry.rpra.ca

Tips for logging into the Registry for the first time:

- If you don't have an account, click "Don't have an Account? Create a new Account".
- The Registry **will not work** with the Internet Explorer web browser. Google Chrome is the recommended web browser to use.

Tips for logging into an existing Registry account:

- If you already have an existing Registry account, you do not need to create a new one.
 - Simply log into your existing account, which will bring you to the homepage where you will see all programs you are enrolled in.
 - If you have forgotten your password, click "Forgot Password" on the login screen and follow the instructions provided.
 - Watch this how-to video if you would like to watch step-by-step instructions.

How to manage contacts in your Registry account

Account admins must add any new or manage existing primary contacts under the program they wish to give them access to (e.g., permissions to view and complete reports). Read this <u>FAQ</u> for more information on user levels in the Registry.

To manage contacts in your Registry account, see the following steps or watch our how-to video:

1. Once you are logged into your account, click on the drop-down arrow in the top right corner and select **Manage Users** as shown below.



How to manage contacts on your Registry account cont.

- 1. Click Add New User to add an additional user to your account.
- 2. Under Action, click Manage to update preferences of existing users.

	Manage Users
< Back to Programs	Email
Manage Users	user@email.com
	First Name Last Name
Active Users	Example User
User Email Program Last Login Action 2	Job Title General Manager
Example User user@email.com Manage Disable	Business Phone Number Phone Extension
Add New User	6470123456
	6470123456 Same as Business Phone Number
3. To give reporting abilities to a Primary or Secondary contact, select the program from the drop-down that you would like to	Program User Access Level Mercury-Containing Devices Secondary
grant the user access to.	Add Another Program
 Check the box to authorize the user. Click Save. 	I hereby authorize this user to create/modify data.
J. CIICK JAVE.	Cancel Save

How to submit your hauler performance report

35,36,37,38,39,40

1 6 8 100 2 4

35.36.37.38.39.40

94 6 8 100 2 4

35 36 37 38 39 40

37 8

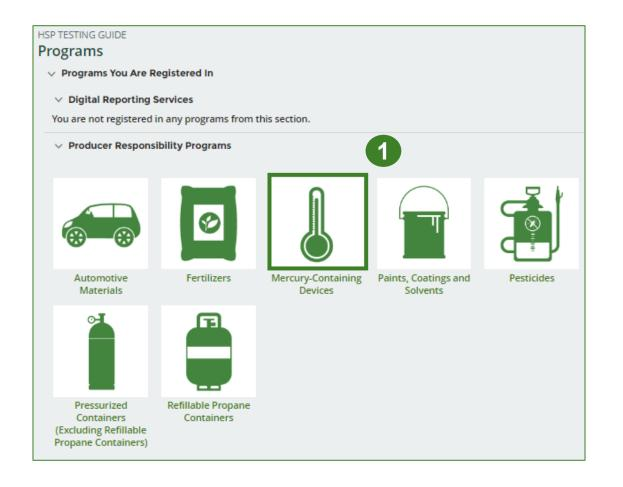
6

35

The next few slides will guide you with entering your **picked up** material(s) data.

Access your program

1. After logging in, click on the icon for the Mercury-Containing Devices program on your dashboard.

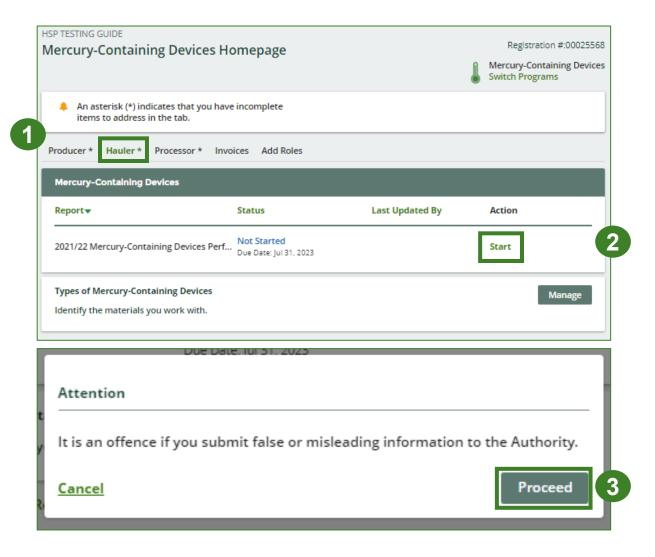


Performance report Start your report

1. On the **Mercury-Containing Devices Homepage**, click on the **Hauler** tab to navigate to the hauler reports.

- 2. Under Action, click on Start to begin completing the Mercury-Containing Devices Performance – Hauler report.
- 3. After clicking **Start**, a notice will appear. After reading the notice, click **Proceed**.

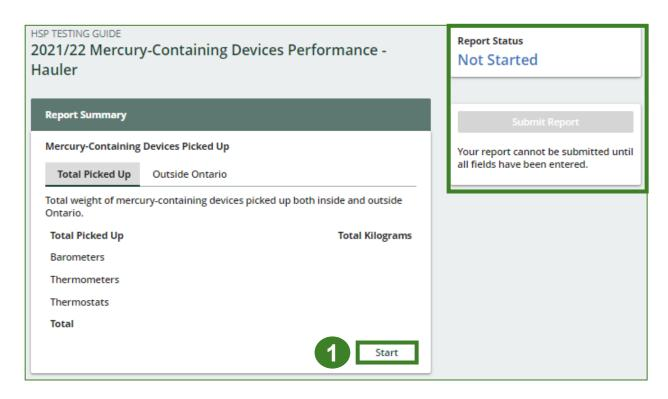
Note: Only the roles you are enrolled in will be clickable (e.g., if you are only a hauler, you will only see the hauler tab and add roles tab).



Performance report Report summary page

Before entering any information, your report status will be listed as **Not Started**, and the **Submit Report** button will be disabled until all sections of the report are completed. If some sections of the report are not applicable, enter **0**.

1. Under Mercury-Containing Devices Picked Up, click Start to begin entering the total weight of mercury-containing devices picked up inside and outside of Ontario.



Enter weight of total picked up materials

- 1. Under the **Total Picked Up** tab, enter the **Total Kilograms** of barometers, thermometers and thermostats picked up inside of Ontario.
- 2. Click Save & Next to proceed.

HSP TESTING GUIDE 2021/22 Mercury-Containing Devices Performance - Hauler Enter your data and click Save & Next to move to the next reporting screen.					
Mercury-Containing Devices Picked Up					
Total Picked Up Outside Ontario					
Total weight of mercury-containing devices picked up both Ontario.	n inside and outside				
Total Picked Up	Total Kilograms				
Barometers	•				
Thermometers	0				
Thermostats	0				
Clear Form Save & Next 2					

Enter weight of total picked up materials cont.

- 1. Under the **Outside Ontario** tab, enter the total kilograms of barometers, thermometers and thermostats picked up outside of Ontario under **Total Kilograms**.
- 2. If you did not pick up any mercury-containing devices outside of Ontario, click on the check box for I did not pick up any mercury-containing devices outside Ontario.
- 3. Click Save & Next to proceed.

lercury-Containin	g Devices Picked Up		
Total Picked Up	Outside Ontario		
otal weight of mer	cury-containing devices	picked up outside	e Ontario.
Outside Ontario			Total Kilograms
Barometers			0
Thermometers			0
Thermostats			0

Performance report Review your data

- 1. Review the previously entered **Total Kilograms** of mercury-containing devices picked up.
- 2. Click on **Edit** if you need to make a change to the mercury-containing devices weights.

HSP TESTING GUIDE 2021/22 Mercury-Containing Devices Performance - Hauler		Report Status In Progress
Report Summary		Submit Report
Mercury-Containing Devices Picked Up	Your report cannot be submitted until all fields have been entered.	
✓ Total Picked Up ✓ Outside Ontario		
Total weight of mercury-containing devices picked up both in Ontario.		
Total Picked Up	Total Kilograms	
Barometers	1,000	
Thermometers	1,000	
Thermostats	1,000	
Total	3,000	
Total Picked Up data last updated by: Maajida Blake on May		
	Edit	
	2	

How to submit your hauler performance report

35,36,37,38,39,40

1 6 8 100 2 4

35.36.37.38.39.40

94 6 8 100 2 4

35 36 37 38 39 40

37 8

The next few slides will guide you with entering your material(s) **sent for processing** data.

35

Enter weight of materials sent for processing

- 1. Under **Sent for Processing**, enter the **Total Kilograms** for barometers, thermometers and thermostats sent for processing.
- 2. If you did not send any Mercury-Containing Devices for processing, click on the check box marked I did not send any mercurycontaining devices for processing.
- 3. Click Save & Next to proceed.

HSP TESTING GUIDE 2021/22 Mercury-Containing Devices Performance - Hauler Enter your data and click Save & Next to move to the next reporting screen.					
Mercury-Containing Devices Dropped Off					
Sent for Processing					
Total weight of mercury-containing devices sent for processi	ng.				
Sent for Processing	Total Kilograms				
Barometers	0				
Thermometers	0				
Thermostats	0				
I did not send any mercury-containing devices for proce	essing.				
Clear Form	Save & Next				

How to submit your hauler performance report

35,36,37,38,39,40

1 6 8 100 2 4

35.36.37.38.39.40

94 6 8 100 2 4

35 36 37 38 39 40

37 8

6

35

The next few slides will guide you with **submitting** your report.

Performance report Submit your report

- 1. Under **Report Summary**, you can review the data previously entered and click **Edit** if you need to make changes.
- 2. Click on **Submit Report** once you are finished reviewing and ready to submit.

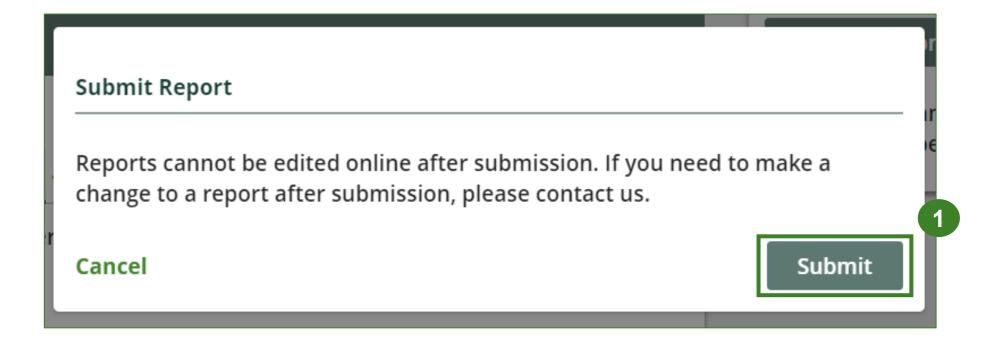
HSP TESTING GUIDE 2021/22 Mercury-Containing Devices Performance - Hauler	Report Status In Progress
Report Summary	Submit Report 3
Mercury-Containing Devices Picked Up	Your report cannot be submitted until all fields have been entered.
✓Total Picked Up ✓Outside Ontario	
Total weight of mercury-containing devices picked up both inside and outside Ontario.	
Total Picked Up Total Kilograms	
Barometers 1,000	
Thermometers 1,000	
Thermostats 1,000	
Total 3,000	
Total Picked Up data last updated by: Maajida Blake on May 23, 2023 03:10 p.m.	
Edit	
Mercury-Containing Devices Dropped Off	
✓Sent for Processing	
Total weight of mercury-containing devices sent for processing.	
Sent for Processing Total Kilograms	
Barometers 1,000	
Thermometers 1,000	
Thermostats 1,000	
Total 3,000	
Sent for Processing data last updated by: Maajida Blake on May 23, 2023 04:41 p.m.	
Edit	

1

Performance report Submit your report cont.

1. After clicking on **Submit Report**, the below notice will appear. After reading the notice, click **Submit**.

Note: Once the report is submitted you are not able to make any changes.



Performance report View submitted report

- 1. Your report status should now read as **Submitted**.
- 2. Click on **Back to Dashboard** to return to the mercury-containing devices homepage.

P TESTING GUIDE D21/22 Mercury-Containing Devices Perfo auler	ormance -	Report Status Submitted May 23, 2023 04:52 p.m.	
Report Summary			
Mercury-Containing Devices Picked Up			
Total Picked Up Outside Ontario			
Total weight of mercury-containing devices picked up both i Ontario.	nside and outside		
Total Picked Up	Total Kilograms		
Barometers	1,000		
Thermometers	1,000		
Thermostats	1,000		
Total	3,000		
Total Picked Up data last updated by: Maajida Blake on May	/ 23, 2023 04:52 p.m.		
Mercury-Containing Devices Dropped Off			
Sent for Processing			
Total weight of mercury-containing devices sent for process	ing.		
Sent for Processing	Total Kilograms		
Barometers	1,000		
Thermometers	1,000		
Thermostats	1,000		
Total	3,000		

View submitted report cont.

- 1. On the Mercury-Containing Devices Homepage, under the Hauler Reports tab, your Mercury-Containing Devices Performance – Hauler report status should show Submitted and who it was last updated by.
- 2. Under Action, you can click View to review the report submission or click Download for a copy of the report.

HSP TESTING GUIDE				_
Mercury-Containing De	vices Homepage			Registration #:00025568
				ercury-Containing Devices witch Programs
An asterisk (*) indicates the items to address in the tall				
Producer * Hauler Processo	r * Invoices Add Roles			
Mercury-Containing Devices				
Report •	Status	Last Updated By	A	ction
2021/22 Mercury-Containing De	vices Perf Submitted May 23, 2023 04:52 p.m.	Maajida Blake	v	iew Download
Types of Mercury-Containing D Identify the materials you work				Manage
Need help? Explore our Registry I	Resources Can't find an answer? Co	ontact Us		

Additional resources

35.36.37.38.39.40 94 6 8 100 2 4

35,36,37,38,39,40

4 6 8 100 2 4

10

35 6 37 8 9 40

35 36 37 38 39 40

Have a question?

Resources to help you submit your report:

- Visit our <u>HSP hauler webpage</u> for additional information on reporting requirements.
- For support with navigating the Registry and meeting your regulatory requirements, visit our <u>HSP</u> <u>Registry Resources webpage</u> to access registry procedures, compliance bulletins, how-to videos, FAQs and more.
- If you have further questions that are not answered in this guide, contact the Compliance Team at registry@rpra.ca or call 1-833-600-0530.